

2018

Annual Building Activity Review

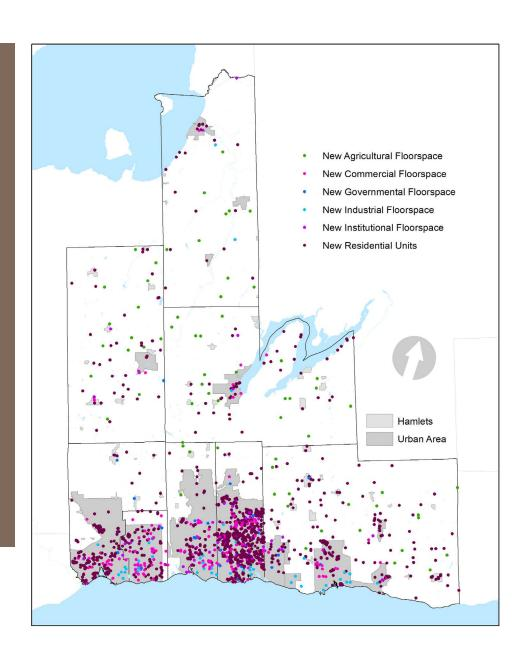
Planning and Economic Development Department

In 2018, Durham's residential sector experienced an increase in the value of building permits (+7.3%) as well as an increase in the number of permits for new residential units (+5.8%).

The value of non-residential building permits decreased (-0.3%) compared to 2017.

The Planning and Economic Development Department conducts on-going monitoring activities to assess the effectiveness of the Durham Regional Official Plan and other Regional policies.

Building activity is also an indicator of regional housing and employment activity, the level of local investment and economic performance.











2018 Highlights

\$2,058,659,635 +5.0%

Total value of building permits issued

\$1,478,017,741 +7.3%

Total value of residential permits

\$580,641,894 -0.3%

Total value of non-residential permits

4,729 +5.8%

Permits issued for new residential units

Total value of permits issued in 2018 by municipality

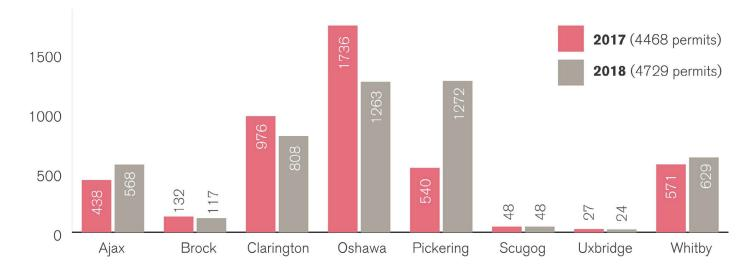


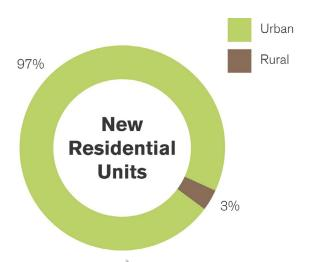
Residential



\$1.48 billion of **residential investment** in Durham last year.

Number of permits for new residential units





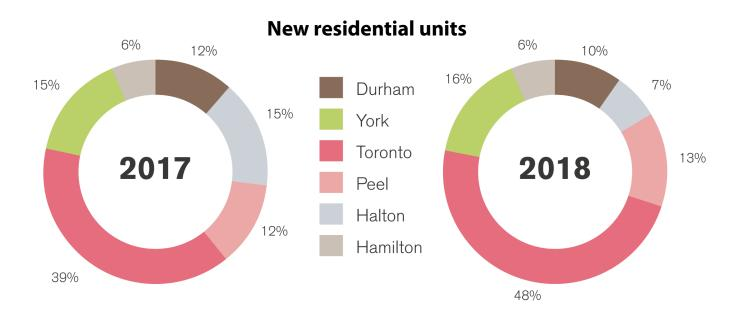


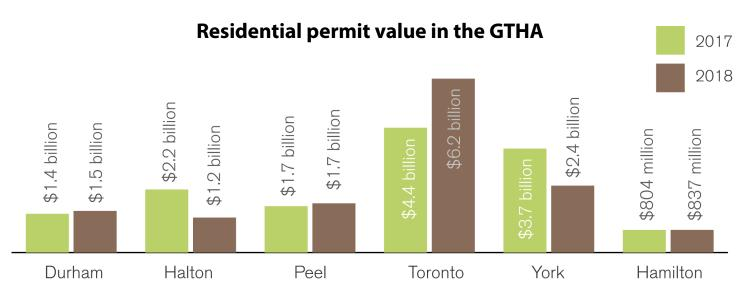


GTHA

How does Durham compare to the GTHA?

In the GTHA, residential permits valued at \$13.9 billion were issued.



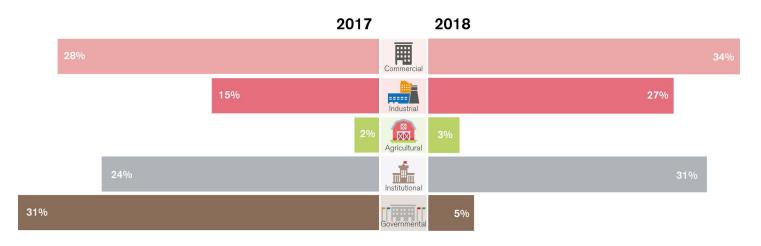


Non-Residential

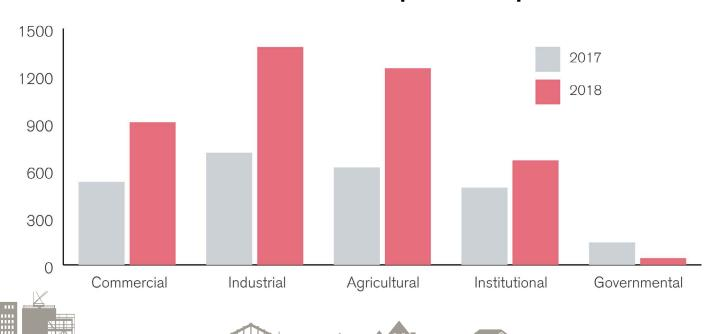


\$581 million of non-residential investment in Durham last year.

Non-residential value by sector

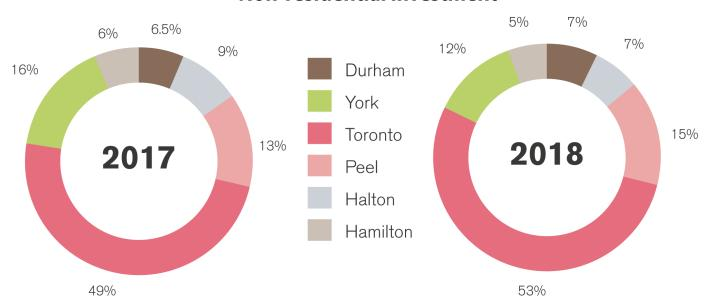


New non-residential floor space ('000 sq. ft.)

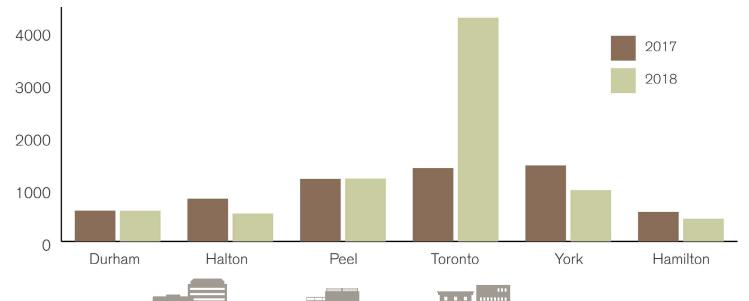


How does Durham compare to the GTHA? \$8 billion of investment in the GTHA

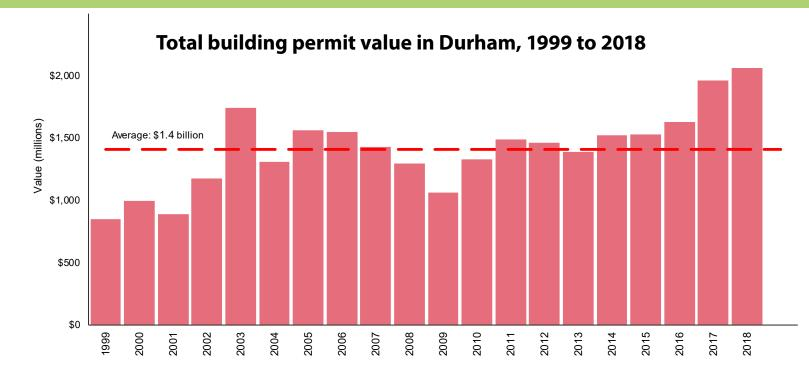
Non-residential investment



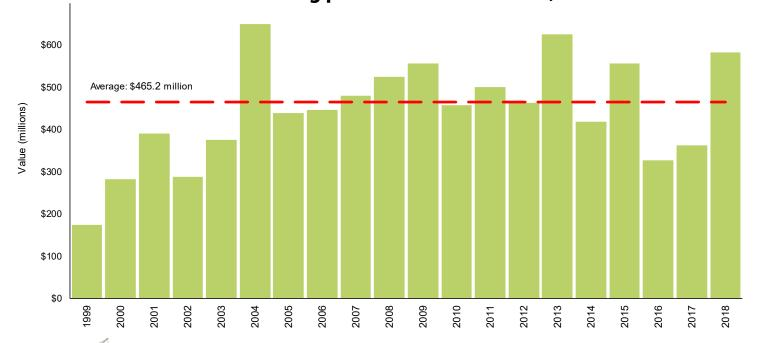
Non-residential building permit values (\$ millions)



Trends



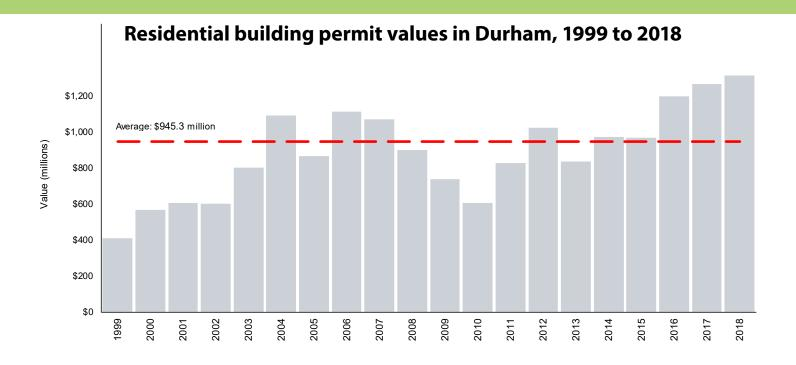
Non-residential building permit value in Durham, 1999 to 2018

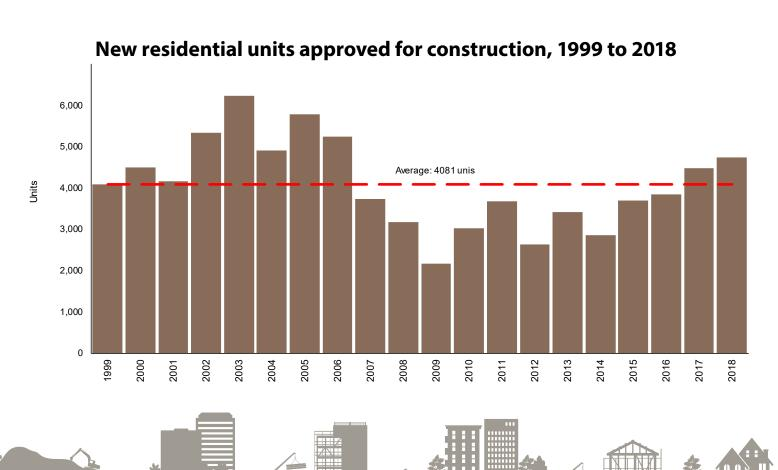










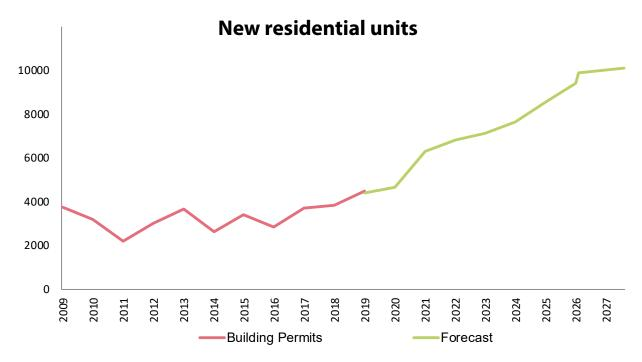


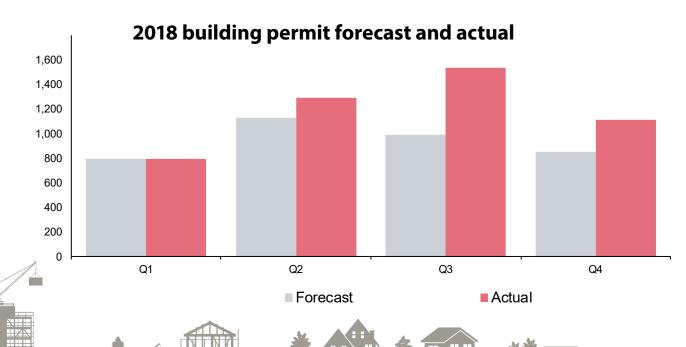
Forecast



5,428 building permits

for new residential units expected in 2019





Housing Market

In 2018,

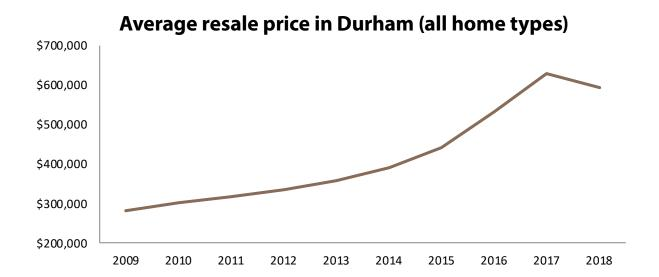
the average price of a resale

home was \$593,902

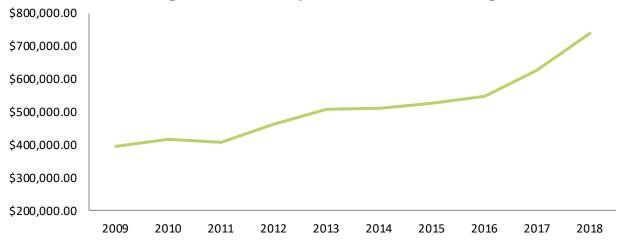


and the average price of a **new**

home (single) was \$739,821











The Regional Municipality Of Durham Planning & Economic Development Department 605 Rossland Rd. E., Whitby, ON L1N 6A3 905-668-7711 or 1-800-372-1102 www.durham.ca

If this information is required in an accessible format, please contact 1-800-372-1102 ext. 2564