
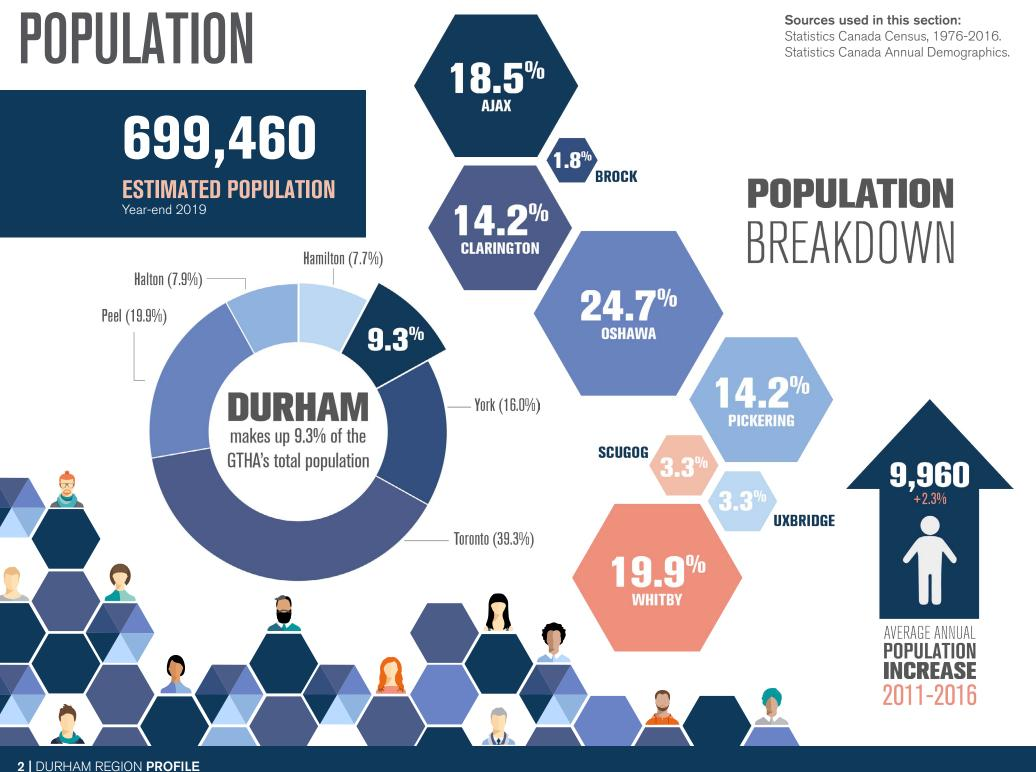


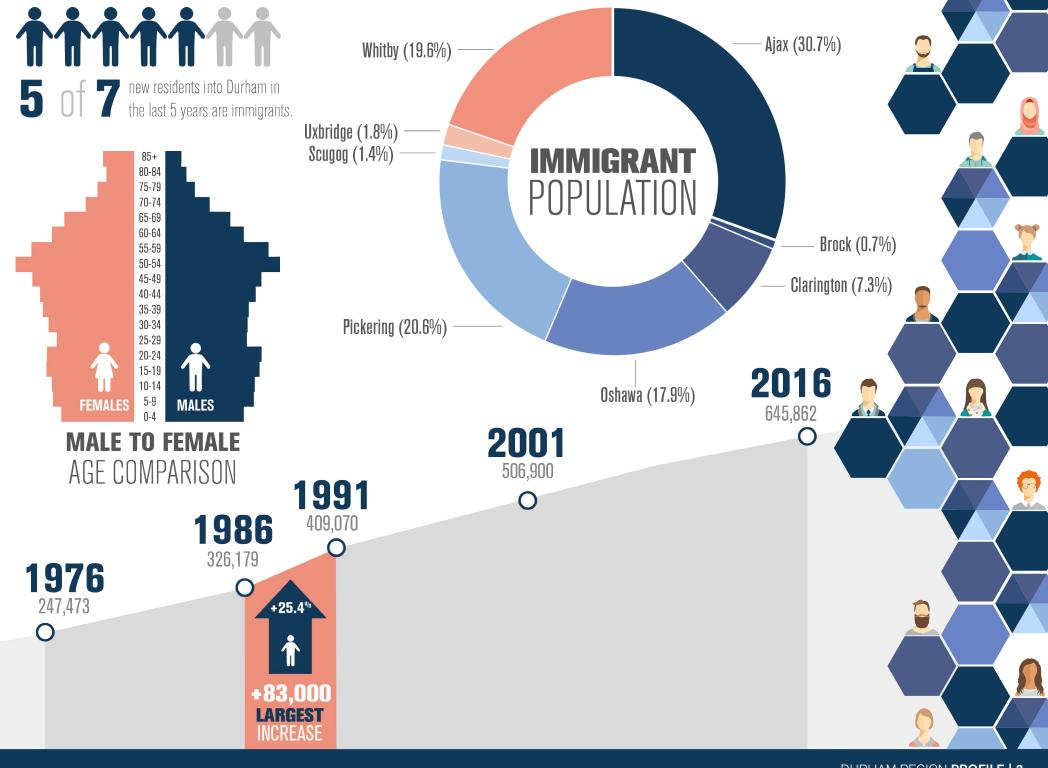


DEMOGRAPHIC & SOCIO-ECONOMIC DATA





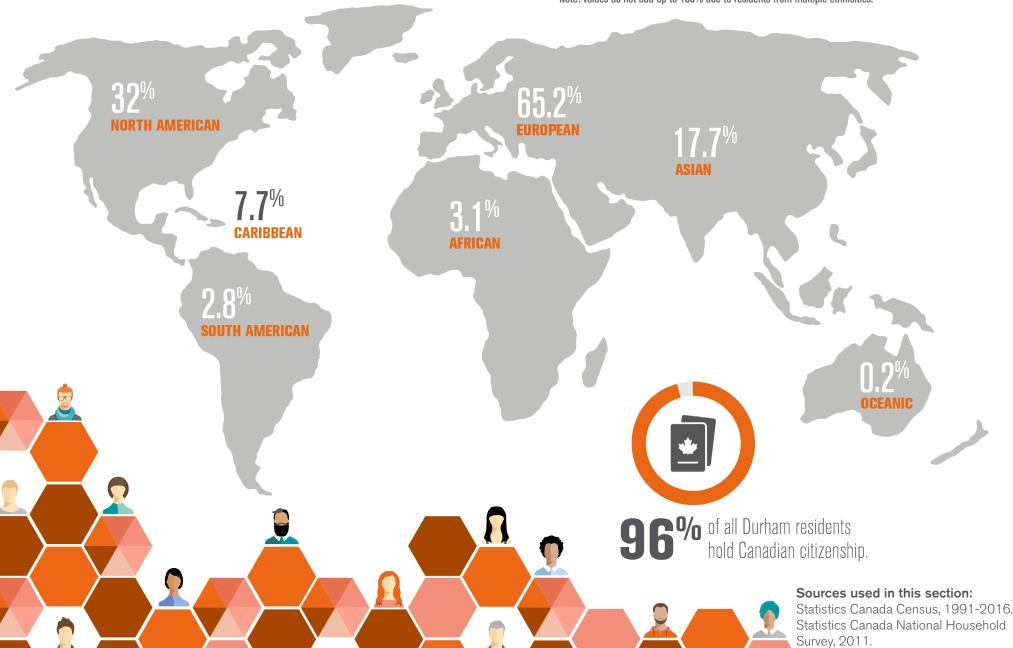


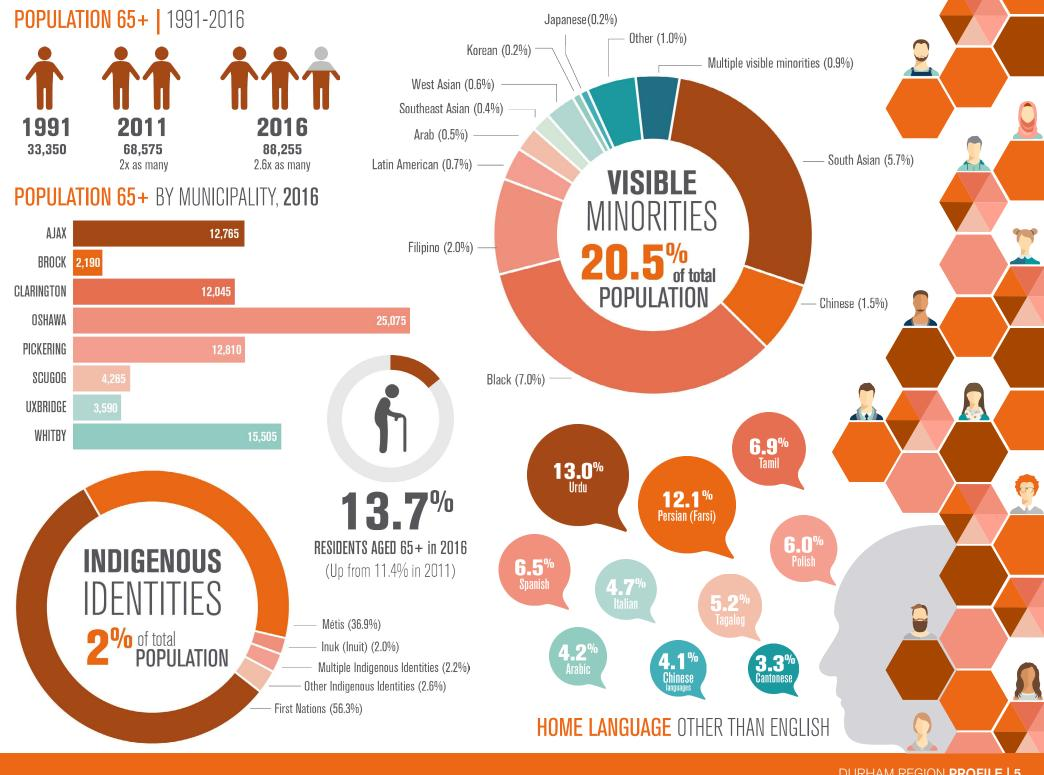


SOCIAL CHARACTERISTICS

ETHNIC ORIGIN OF DURHAM RESIDENTS, 2016

Note: values do not add up to 100% due to residents from multiple ethnicities.





HOUSEHOLDS





RURAL HOUSEHOLDS

81[%]

Sources used in this section:

Statistics Canada Census, 1976-2016. Toronto Real Estate Board, Market Watch.

\$611,342
AVERAGE COST OF RESALE HOME, 2019

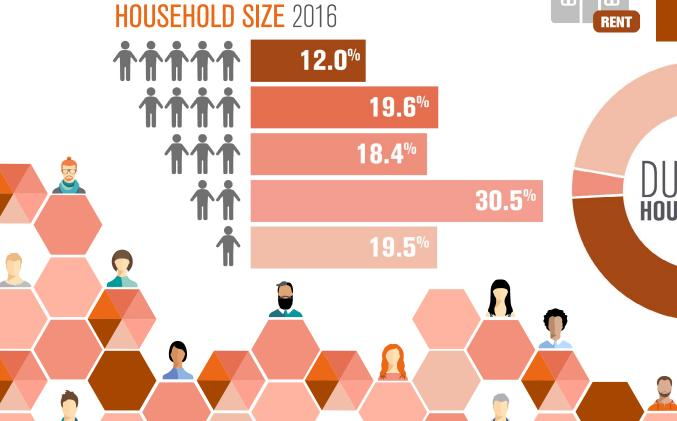


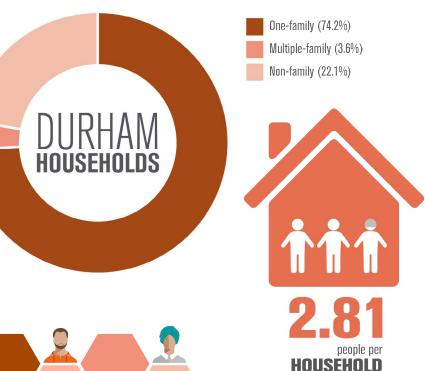
\$1,185

Canadian Mortgage and Housing Corporation, Housing Now - Greater Toronto Area.

Canadian Mortgage and Housing Corporation, Rental Market Report.

AVERAGE MONTHLY RENT, 2019 (Includes bachelor, 1-bedrom, 2-bedroom, and 3-bedroom units)







67% live in a single detached house



5% live in a semi detached



1 1 % live in a row house



1 7% live in an apartment

24.3%



+6.2%
14,160

HOUSEHOLD
INCREASE

2011-2016 2006-2010 2001-2005 1991-2000 1981-1990 1960 or before

HOUSEHOLD GROWTH 1976-2016



1976 73,685



1996 154,100 2x as many

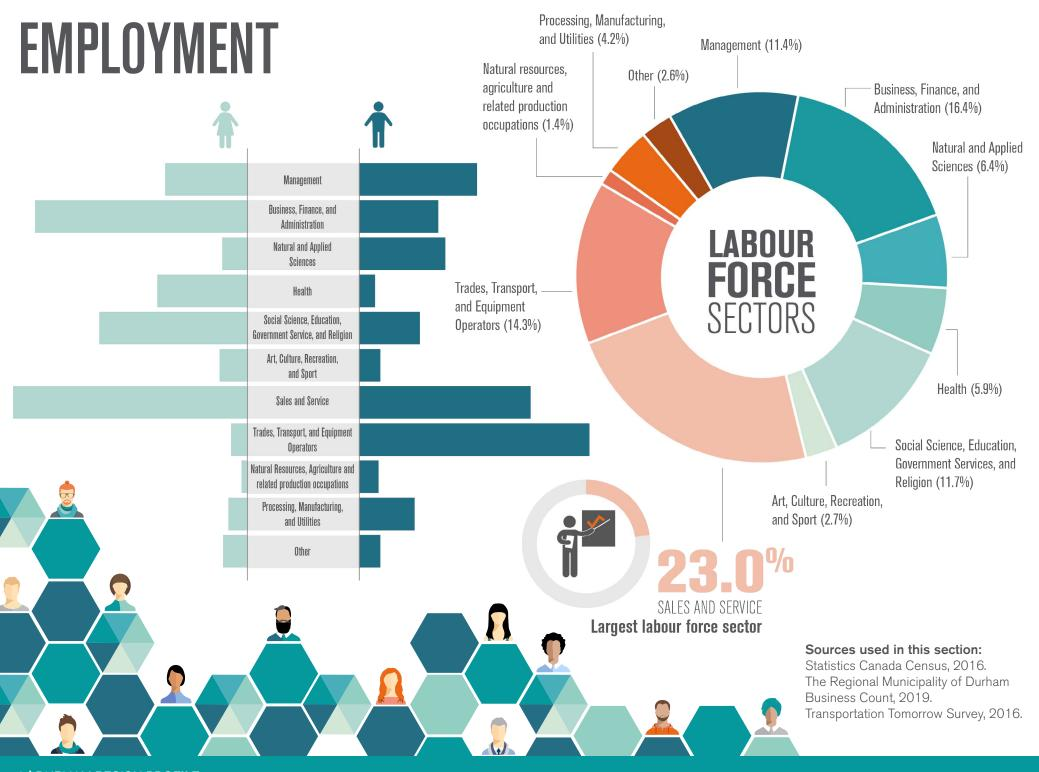


2016 227,9053x as many

PERIOD OFCONSTRUCTION



6





CAR, TRUCK, VAN

AS PASSENGER

PUBLIC TRANSIT 78.3% AS DRIVER **11.3**%





CYCLED

3.0% 0.3% 1.0%

TRANSPORTATION

TO WORK

OTHER

-0.6% UNEMPLOYMENT



of trips are within Durham



352,750 Durham residents in the LABOUR FORCE

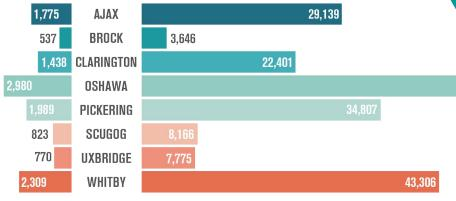
12,666 **BUSINESSES IN DURHAM. 2019**

206,494 **JOBS IN DURHAM. 2019**





BUSINESSES JOBS



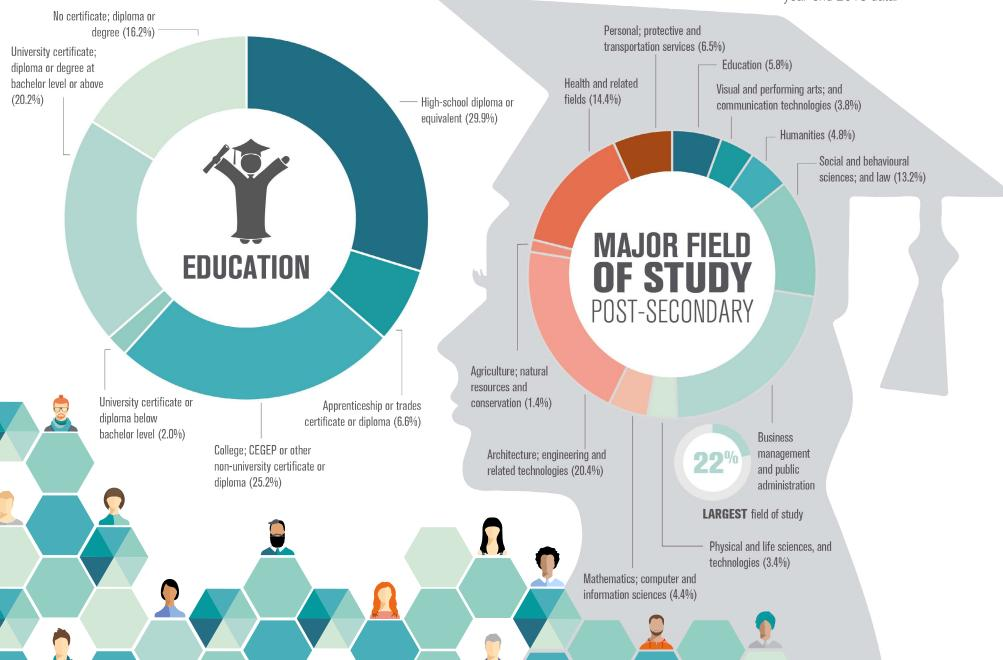
BUSINESSES & JOBS IN DURHAM 2019

INCOME AND EDUCATION

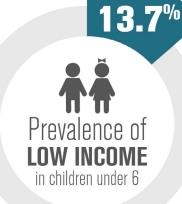
Sources used in this section:

Statistics Canada Census, 2016.

Note: Income information is based on year-end 2015 data.







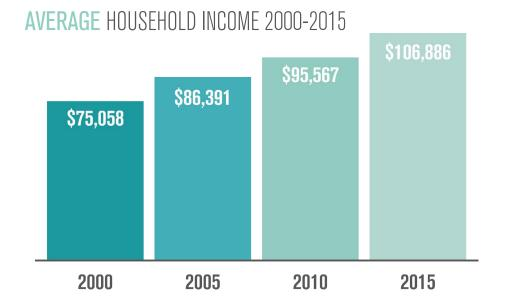






AVERAGE INCOME per household

ABOVE Ontario average







Average **INDIVIDUAL INCOME** in 2016



AGRICULTURE



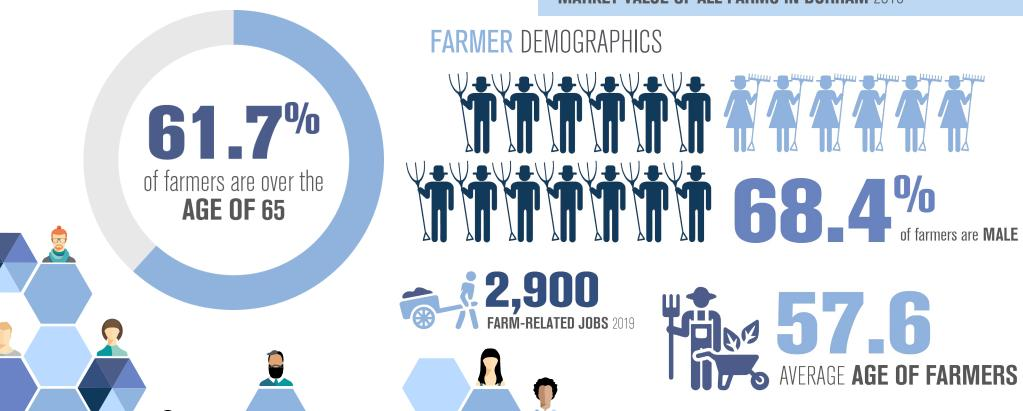


\$2.63 million

AVERAGE FARM MARKET VALUE 2016

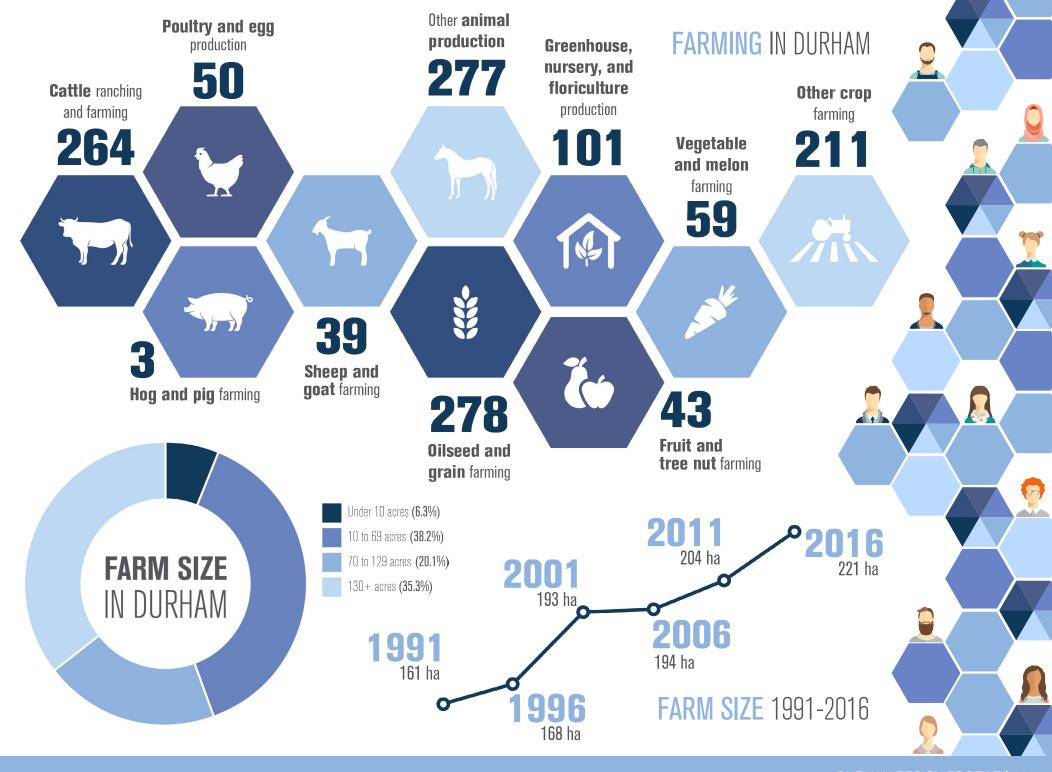
\$3.48 billion

MARKET VALUE OF ALL FARMS IN DURHAM 2016



Sources used in this section:

Statistics Canada Census of Agriculture, 2016. The Regional Municipality of Durham Business Count, 2019.



DATA SOURCES

Durham Region, Business Count, 2019

- Total number of businesses; and
- Total number of employees.

Durham Region, Monitoring Growth Trends, 2019

- Population estimates;
- Household estimates;
- Short-term population forecast; and
- Short-term household forecasts.

Durham Region, Regional Official Plan, 2017

- Urban boundary;
- Long-term population forecasts;
- · Long-term household forecasts; and
- Long-term employment forecasts.

Municipal Property Assessment Corporation (MPAC), Assessment Parcels

Urban/rural households.

Statistics Canada, Annual Demographics

- Immigration;
- Emigration;
- Births; and
- Deaths.

Statistics Canada, Census of Population, 2016

- Population and dwelling counts;
- Age characteristics;
- Marital status;
- Family characteristics;
- Household and dwelling characteristics;
- Detailed mother tongue;
- Knowledge of official languages;
- First official language spoken;
- Detailed language spoken most often at home;
- Detailed other language spoken regularly at home;
- Citizenship;
- Immigrant status and period of immigration;
- Age at immigration;
- Immigrant status and selected places of birth;
- Recent immigrants by selected place of birth;
- Visible minority population;
- Ethnic origin population;
- Religion;
- Aboriginal population;
- Non-official languages spoken;
- Mobility;
- Education;
- Language used most often at work;
- Labour force status;
- Class of worker;
- Occupation;
- Industry;
- Work activity;
- Full-time or part-time weeks worked;
- Place of work status;
- Mode of transportation;
- Median commuting duration;
- Time leaving for work;

- Occupied private dwelling characteristics;
- Household characteristics;
- Shelter costs;
- Income of individuals in 2015; and
- Income of households in 2015.

Statistics Canada, Census of Agriculture, 2016

- Total number of farms;
- Farm size;
- Farms classified by industry group;
- Total gross farm receipts (excluding forest products);
- Market value in current dollar;
- Paid agricultural work;
- Average age of all farm operators; and
- Gender of farm operators.

Canada Mortgage and Housing Corporation (CMHC), Housing Market Reports

- Housing starts; and
- Housing completions.

Canada Mortgage and Housing Corporation (CMHC), Housing Now

 Average new sales price of a single detached dwelling.

Canada Mortgage and Housing Corporation (CMHC), Rental Market Report

Average monthly rent.

Ministry of Transportation (MTO), Transportation Tomorrow Survey

• Trip distribution.

Toronto Real Estate Board (TREB), Market Watch

- Average resale home prices;
- Sales; and
- Listings.





GLOSSARY

Indigenous Identities include persons who are First Nations (North American Indian), Métis, or Inuk (Inuit) and/or those who are Registered or Treaty Indians (that is, registered under the Indian Act of Canada), and/or those who have membership in a First Nation or Indian band, as defined in the Constitution Act, 1982, Section 35 (2. (Statistics Canada)

Census family is defined as a married couple, a couple living common-law, or a lone parent of any marital status, with at least one child living in the same dwelling.

A couple may be of opposite or same sex. Children may be children by birth, marriage, common-law union, or adoption regardless of their age or marital status as long as they live in the dwelling and do not have their own married spouse, common-law partner, or child living in the dwelling. Grandchildren living with their grandparent(s) but with no parents present also constitute a census family.

Employment income is the total income received by persons 15 years of age and over during the calendar year as wages and salaries, net income from non-farm unincorporated business and/or professional practice, and/or net farm selfemployment income.

Home language refers to the language the person speaks most often at home at the time of data collection. A person can report more than one language as a "home language" if the languages are spoken equally often.

Household refers to a person or group of persons who occupy the same dwelling and do not have a usual place of residence elsewhere in Canada or abroad. The dwelling may be either a collective dwelling or a private dwelling. The household may consist of a family group such as a census family, of two or more families sharing a dwelling, or a group of unrelated persons or of a person living alone. Household members who are temporarily absent on reference day are considered part of their usual household.

Labour force refers to the total number of persons, 15 years of age and over, who were either employed or seeking employment during the week prior to Census Day (May 10, 2016).

Market Value of farms refers to the value of a farm based on farm capital. The value of farm capital is used to estimate the market value of capital employed in production of agricultural commodities, regardless of whether the capital is owned or leased.

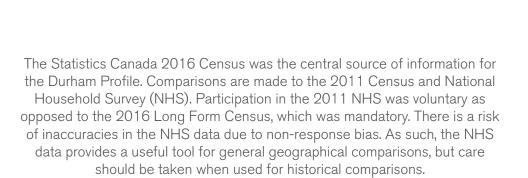
Unemployment rate refers to the unemployed labour force expressed as a percentage of the total labour force in the week prior to Census Day.

Urban area refers to land located within the designated Urban Area Boundary as shown on Schedule 'A' - Regional Structure of the Durham Region Official Plan.

Visible Minority refers to whether a person belongs to a visible minority group as defined by the Employment Equity Act and, if so, the visible minority group to which the person belongs. The Employment Equity Act defines visible minorities as "persons, other than Indigenous peoples, who are non-Caucasian in race or non-white in colour". The visible minority population consists mainly of the following groups: South Asian, Chinese, Black, Filipino, Latin American, Arab, Southeast Asian, West Asian, Korean and Japanese.



NOTES



The data used to produce the statistics used in this infographic summary are based on tables contained within the appendix of the Durham Region Profile.

The report is available in PDF format online at **durham.ca**.

If this information is required in an accessible format, please contact 1-800-372-1102 extension 2549.





The Regional Municipality of Durham 605 Rossland Road East, Whitby ON, L1N 9T8 905-668-4113 or 1-800-372-1102 www.durham.ca

