

2017 Business Plans and Budgets



Overview



Economic Overview



Risk Analysis



Long-Term Financial Planning



2017 Business Plans & Budgets

Economic Overview

Broader Economic Conditions



Inflation within Target

Canada's Trade Deficit
Total of all Merchandise (\$m)

\$1,000



Exchange Rate Low

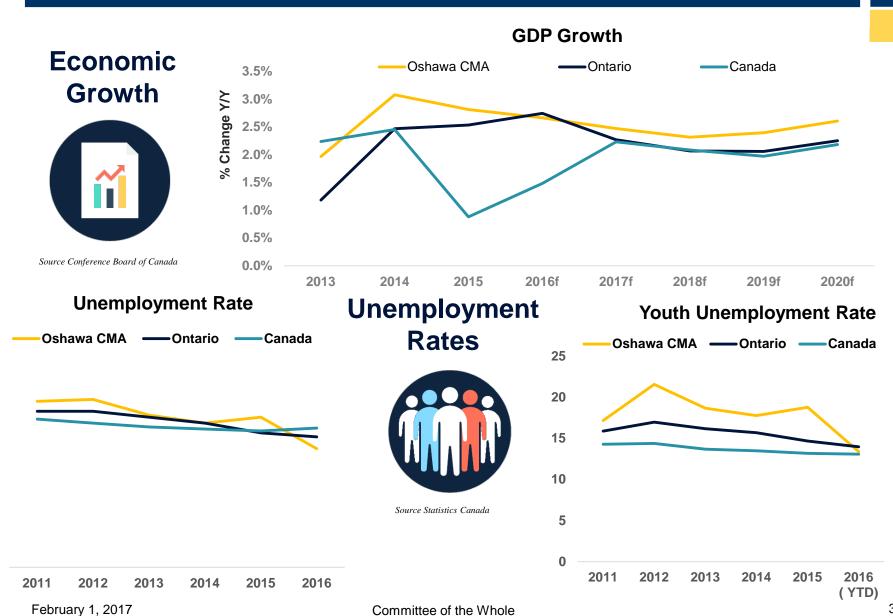




\$(5,000)

And lat war in sect for lat war war, in sect for to

Local Economic Snapshot



Committee of the Whole

Volatile Energy Prices

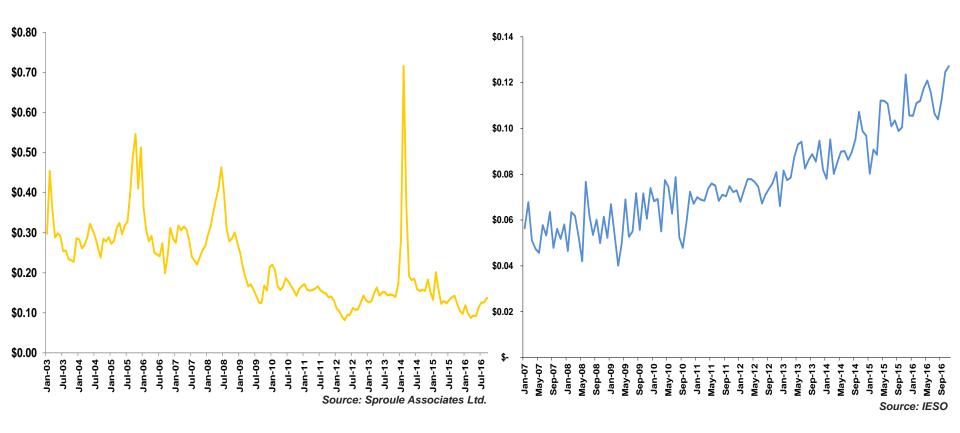


Ontario Natural Gas Commodity Price (CAD/mmBtu)



Ontario Wholesale Electricity Cost (\$/kWh)

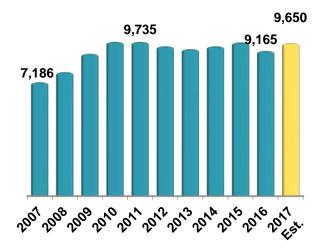
4



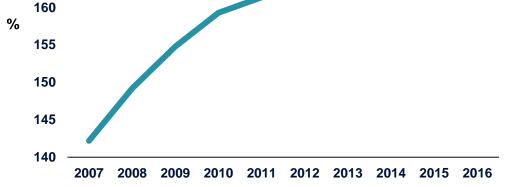
Risk Analysis

Risks

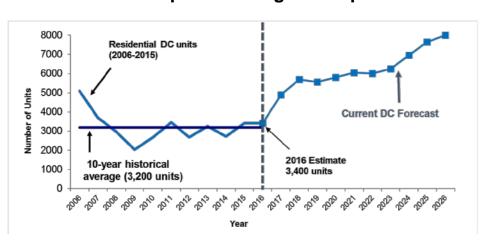
Annual Average Monthly Caseload (Durham Region)



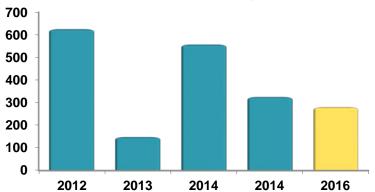
Average Annual Consumer Debt to Disposable Income Levels



Development Charge Receipts



Annual Non-Residential Building Permit Value Durham Region (\$m)



170

165

Other External Risks



Donald J. Trump @realDonaldTrump · 6h

Will be meeting at 9:00 with top automobile executives concerning jobs in America. I want new plants to be built here for cars sold here!



Financial Post @financialpost - 31m

Donald Trump's policies could cost Canada 1.5% drop in GDP growth, National Bank warns ow.ly/V81o308vj1u #business





Report on Business @globebusiness · 1h

At midday: Energy stocks lead broad TSX decline trib.al/UUTxgBw

@GlobeInvestor



Donald Trump just signed order to exit Trans-Pacific Partnership, promises to renegotiate Nafta business.financialpost.com/news/economy/d... #business

US



Canadian Business @cdnbiz · 27m

"One is left with the impression that Trump is dictating Canada's trade policy at the moment."



ICYMI: We held our policy rate unchanged yesterday. Gov. Poloz said uncertainty remains undiminished #cdnecon

There's a federal budget soon but budget decisions are occupying almost none of the

agenda at this cabinet retreat. It's all Canada-



Conference Board Cda @ConfBoardofCda - Jan 20

Trump's election has greatly increased the risks to

forecast. @CraigA Eco explains: ow.ly/csw2308bQGg



The Globe and Mail @globeandmail - 6h

Oil falls as signs of U.S. output rise overshadows OPEC-led cuts trib.al/nbgsYMx from @GlobeBusiness



The Economist @TheEconomist · 3h

Trump has called NAFTA "the worst trade deal maybe ever signed anywhere, but certainly ever signed in this country"

Risk Mitigation Strategies

"The region utilizes multi-year operating and capital planning, including 10-year capital plans which are updated annually. Management adheres to conservative investment and debt policies, limiting the regional municipality's exposure to market-related risks and ensuring relatively smooth and predictable debt service costs."

Moody's Investors Service, January 10, 2017

 Long-Term Financial Planning

Financial Flexibility

 Risk and Asset Management Business Case Approach

Long-Term Financial Planning

Regional Assets

2015 Replacement Value by Asset Class (\$ Billion)

\$12.5



Facilities

\$0.9



Sanitary Sewerage \$4.3



Transportation \$3.3

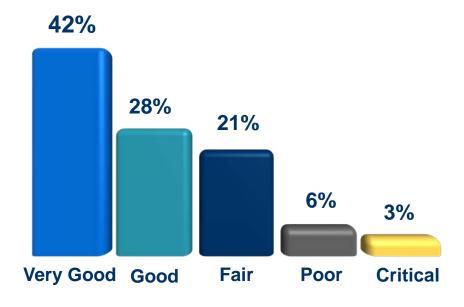


Water Supply \$3.8



Fleet & Equipment \$0.3

Regional Asset Condition Rating



 91% of Regional assets are rated Fair to Very Good

8

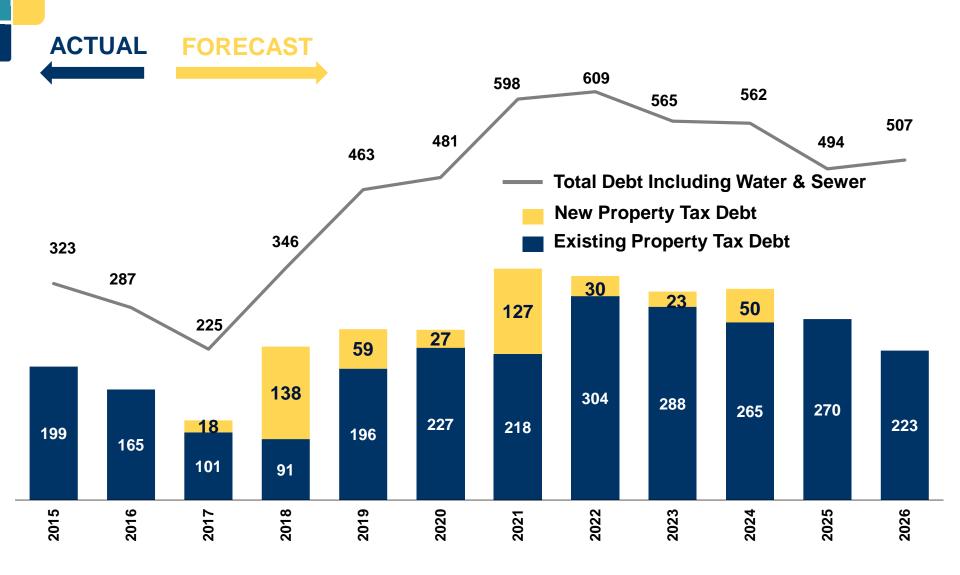
 Poor/Critical addressed in Business Plans as needed

Property Tax Supported Capital (2017-2026)

\$ millions

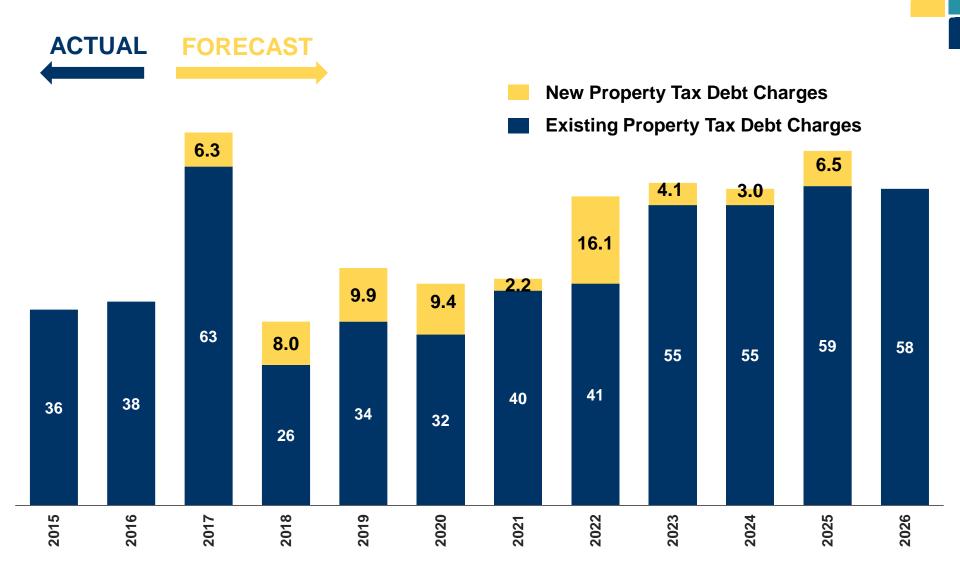
	Budget	Forecast									
Expenditure Requirements	<u>2017</u>	2018	<u>2019</u>	<u>2020</u>	<u>2021</u>	2017- <u>2021</u>	2022- 2026	<u>Total</u>			
Police Services	0.4	55.5	2.6	24.0	3.2	85.7	84.7	170.4			
Paramedic Services	2.2	5.2	6.5	6.1	7.3	27.3	15.9	43.3			
Solid Waste	2.8	82.3	-	9.3	0.8	95.1	2.1	97.1			
Transit	29.9	19.9	61.8	11.8	15.8	139.2	85.7	224.9			
Social Services	-	1.2	8.3	-	-	9.5	-	9.5			
Headquarters	-	-	-	-	120.0	120.0	-	120.0			
Regional Roads Program	81.2	96.7	99.4	106.6	108.7	492.6	585.9	1,078.4			
TOTAL	116.4	260.7	178.6	157.8	255.8	969.3	774.2	1,743.6			

Regional Debt (\$m)

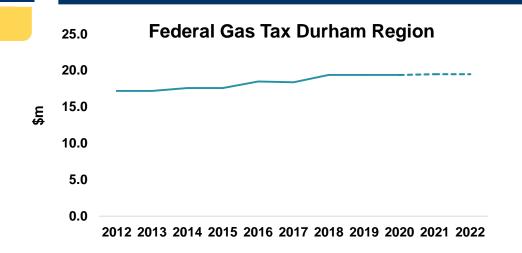


10

Regional Debt Charges (\$m)



Federal Gas Tax



\$209 million Federal Gas Tax used for DYEC

- Interest savings \$132m
- Final year applied to DYEC 2019

Options for Use of Future Gas Tax:

- Recommendations for use beyond 2019 to be brought forward in 2018 Mulit-Year Economic & Financial Forecast
- Options identified by staff to date (subject to business case) include:
 - Road rehabilitation (2014-2017 Transpiration S&Fs)
 - Anaerobic Digestion (2017 Waste S&F)

Business Planning Process

"...completes a number of annual studies on user rates and services, which we consider well-documented and based on realistic assumptions that feed into long-term economic and business plans and budgets." —S&P Global Ratings, 2016

May - July

Department Forecast Submissions Asset Management Study

September - October

Multi Year Economic & Financial Forecast and Guideline

November-January

Business Planning Servicing & Financing Studies



13

January-February Approval

Business Plans & Budgets
Tax Strategy
Multi-Year Forecast

2017 Budget Guideline

Taxpayer
Affordability &
Competitiveness

- Reassessment
- Business Retention

Annualization of 2016 Items

- Staffing
- Transit Contract
- Transit Service Plan

Maintain & Increase Service Levels

- Regulatory
- Legislative
- Operating & Capital

PRIORITIZED AFFORDABLE BUDGET

February 1, 2017 14

2017 Budget Starting Point

Economic Increases

One-Time Items



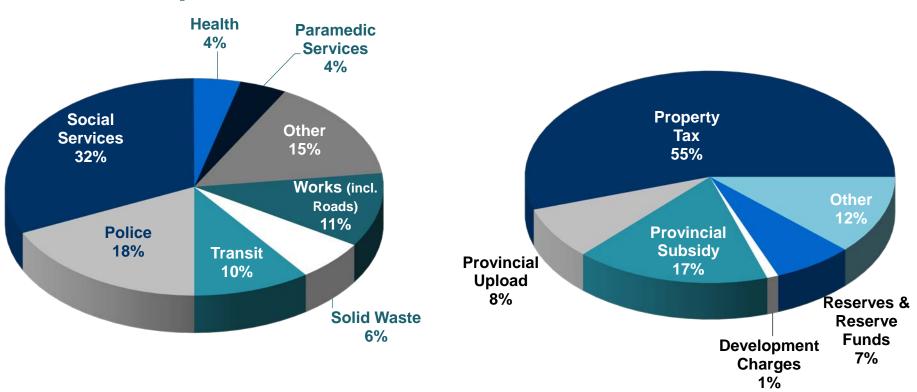
Annualization

Contract Pricing

Revenues & Subsidies

All Expenditures

All Revenues



Total Regional Gross Budget Including Water & Sewer: \$1.47B

2017 Guideline Achieved

	2017 Increase (\$ millions)	Tax Impact (per cent)
Police Services	5.63	0.94
Durham Region Transit	3.40	0.57
Conservation Authorities	0.13	0.02
Solid Waste Management	(0.89)	(0.15)
Regional Operations and Other	12.65	2.11
Special Contributions	0.08	0.01
	21.00	3.50
Assessment Growth—Budgetary		(1.40)
Assessment Growth—Reassessment Mitigation		(0.30)
2017 Net Property Taxpayer Impact		1.80

Budget Highlights: Police



Staffing

- Reduced uniform vacancy rate by 7.2 FTE (\$0.6 m)
- Technical contract resource NextGen (\$36k net of recoveries)

Funding

- Court Security upload (-\$0.4m)
- Fees and Revenues (\$0.3m)

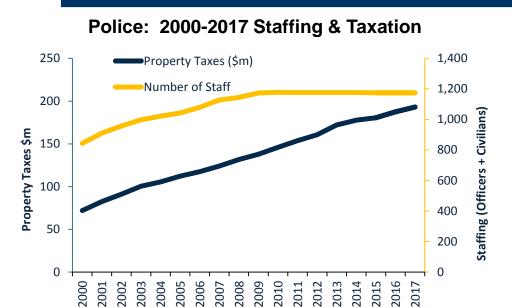
Risk

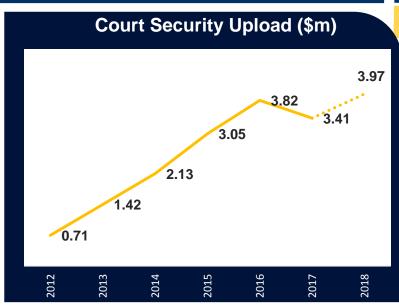
PAVIS, Community Policing Partnership (CPP), Safe Communities—
 1,000 Officers Partnership (\$3.04m)

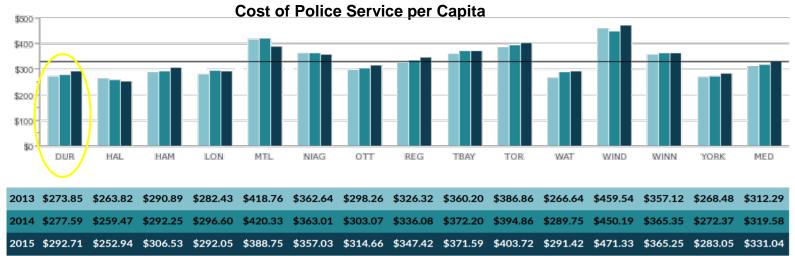
Capital

 Vehicle, equipment purchases and facility maintenance and renewal (\$3.2m)

Budget Highlights: Police







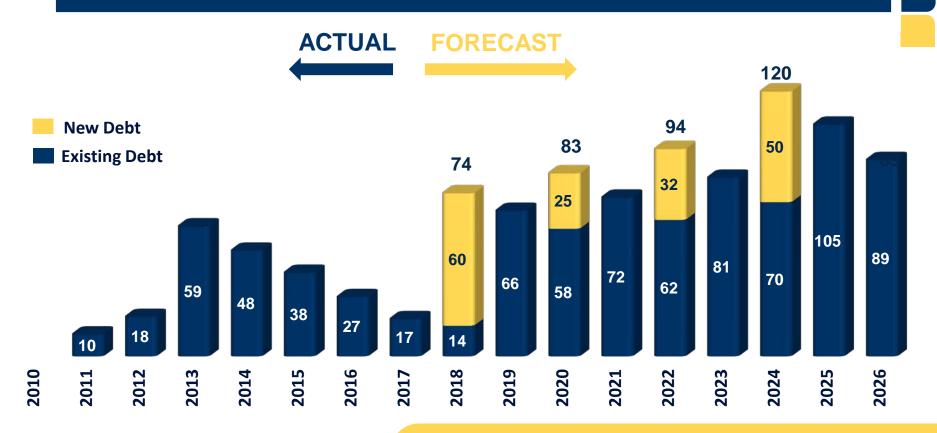
Source: MBNCanada

19

Police Capital Program (\$m)

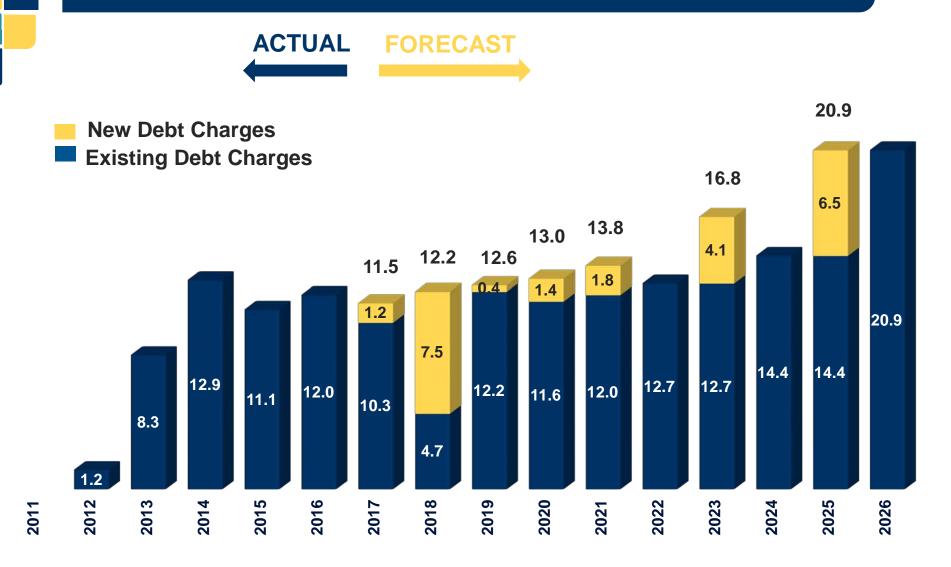
	В	udget	Forecast									
Capital Expenditures		2017		<u> 2018</u>	2	2019		<u>2020</u>		<u> 2021</u>	2022-2026	2017-2026
Operations Training Centre - Phase 2	\$	-	\$	-	\$	1.6	\$	23.0	\$	-	\$ -	\$ 24.6
Facility Repairs & Renovations		0.4		1.0		1.0		1.0		1.0	5.0	9.4
Clarington Complex Phase 2		-		54.5		-		-		-	-	54.5
Durham Northwest Seaton		-		-		-		-		2.0	26.7	28.7
North Division Expansion		-		-		-		-		0.2	3.0	3.2
Central East Facility		-		-		-		-		-	50.0	50.0
	\$	0.4	\$	55.5	\$	2.6	\$	24.0	\$	3.2	\$ 84.7	\$ 170.4
Financing												
Property Taxes		0.4		1.0		1.0		1.0		1.0	5.0	9.4
Debentures		-		54.5		1.6		23.0		2.2	79.7	161.0
	\$	0.4	\$	55.5	\$	2.6	\$	24.0	\$	3.2	\$ 84.7	\$ 170.4

Police Debt Forecast (\$m)



New Debt Clarington Complex Phase 2 Operations Training Centre Phase 2 Durham Northwest Seaton North Division Expansion	<u>Year</u> 2018 2020 2022 2022	\$M \$60 25 29 3
North Division Expansion Central East Facility	2022 2024	3 <u>50</u>
•		<u>\$167</u>

Police Debt Charges Forecast (\$m)



Budget Highlights: Transit



Staffing and Expenses

- 4 new positions
- Transit Contract (\$1.4m)
- New Raleigh Maintenance Facility (\$0.4m)

Service Plan

- 2016 annualization (\$0.8m)
- 2017 net cost of \$170k (\$1.36m annual) 11,827 service hours

Revenues

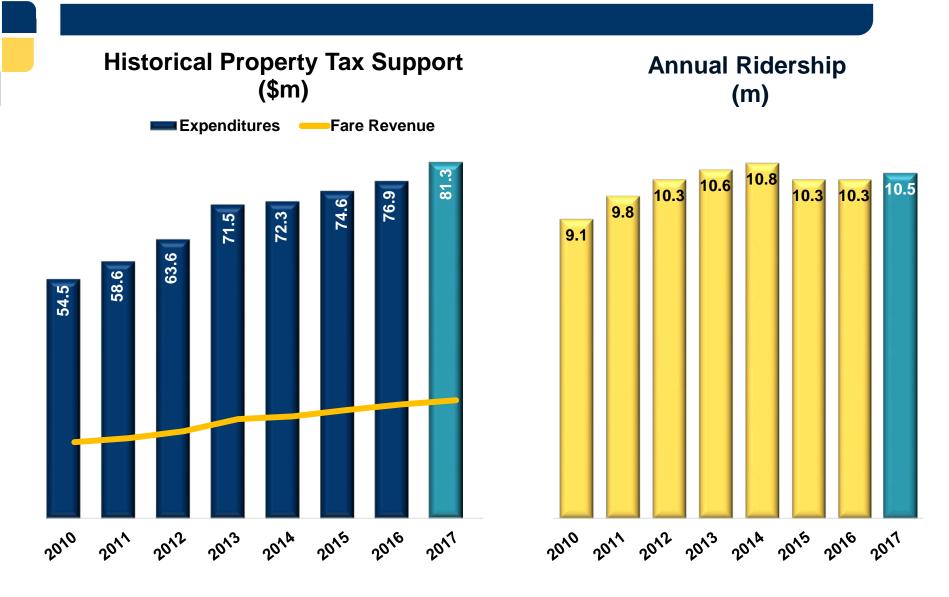
Modest Fare Increase

Risk

Ridership

Capital \$29.9m

Transit



Budget Highlights: Works



Regional Total 2017 Average Home Tax Bill: \$2,587



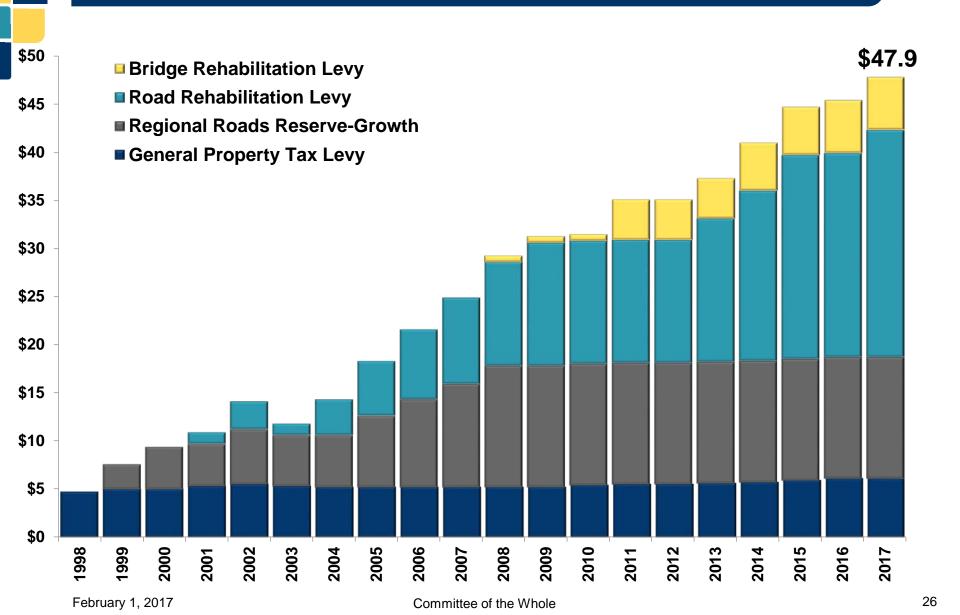
Staffing and Expenses

- 4 new FTE (\$0.4m annual)
- Increase in Maintenance Operations
 - Winter Control \$(0.2m)
 - Roadside Maintenance (\$0.1m)

Capital Program (\$81.2m)

- Three lane extension of Consumers Drive
- Widening of Brock Street between Rossland & Taunton
- Construction of eastbound turn lane at Bayly & Westney Rd & rehabilitation of John Mills bridge
- Road Rehabilitation (\$23.5m)
- Bridge & Structure Replacement (\$6.1m)
- Highway 407 extension accommodation (\$5.7m)
- Traffic control & other transportation projects (\$6.9m)
- Fleet & Equipment Replacement (\$3.9m)

Property Tax Supported Roads Funding (\$m)



Budget Highlights: Solid Waste



Staffing

• 1.1 FTE (\$0.1m annual)

Operating

 Clarington Municipal Hazardous and Special Waste Facility partial year (expenses \$80k; subsidy \$64k; net \$16k)

Capital

- Material recovery equipment enhancements (\$2.0m less \$0.9m CIF grant)
- Stage 3 Organics Plan/Anerobic Digestion (\$0.8m) subject to Council approval of business case (Stage 1 & 2)

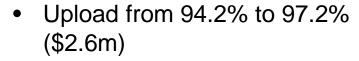
Solid Waste Capital Program

	В	udget	Forecast											
Capital Expenditures		<u>2017</u>		<u>2018</u>	2	<u> 2019</u>		<u>2020</u>		<u>2021</u>	<u>202</u>	<u> 2-2026</u>	2017-	<u> 2026</u>
Landfill Remediation / Reclamation	\$	-	\$	3.3	\$	-	\$	0.8	\$	0.8	\$	2.1	\$	6.8
Waste Transfer Facility		-		7.0		-		-		-		-		7.0
Mixed Waste Pre-sort		-		-		-		-		-		-		-
Organics Processing / Anaerobics Digestion		0.8		72.0		-		-		-		-		72.8
Enhancement of Optical Sorting Equipment at MRF		2.0		-		-		-		-		-		2.0
Seaton Waste Management Facility		-		-		-		8.5		-		-		8.5
	\$	2.8	\$	82.3	\$	-	\$	9.3	\$	0.8	\$	2.1	\$	97.1
Financing														
Property Taxes		1.9		3.3		-		0.8		0.8		2.1		7.2
Solid Waste Reserve		-		7.0		-		3.5		-		-		12.0
Grant Funding		0.9		-		-		-		-		-		0.9
Other		-		-		-		5.0		-		-		5.0
Debentures		-		72.0		-		-		-		-		72.0
	\$	2.8	\$	82.3	\$	-	\$	9.3	\$	0.8	\$	2.1	\$	97.1

Budget Highlights: Social Assistance & Social Housing





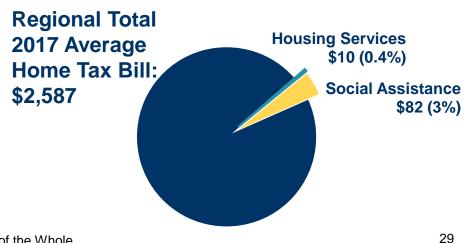


- 1 new position (\$87k annual)
- Child support payments exempt as income (\$1.21m; subsidy \$1.18m; net \$34k)
- Increase investment in poverty reduction & hardship related costs (\$0.1m)
- Capital Program furniture, equipment & security improvements (\$431k)





- Increased CHPI funding (\$0.8m)
- Replacement of housing property management system
- Capital Program (\$239k)



Budget Highlights: Children's Services



Staffing

2 new positions (\$198k annual)

Programs

- Anticipated childcare subsidy increase to fund 45 additional subsidized spaces (\$0.5m)
- Continuation of Province's Wage Enhancement Program (\$9.9m)
- One-time funding to transition Ontario Early Years Child and Family Centres to the Region (\$132k)

Risk

Adequate provincial funding for Early Years Centres

Capital Program Furniture & Equipment (\$121k)

Budget Highlights: Long-Term Care



Staffing

6 new positions (5 Estates, 1 Terrace; \$418k annual)

Programs

- Increase for Music Therapy & Art Therapy Recreation Programs (\$34k)
- 3 new provincially funded positions required to support the Behavioural Support Ontario program across 3 homes (\$223k annual)

Capital Program (\$1.4m)

Furniture & Equipment, software, facility improvements & resident care

Subsidy/Revenue

- Projected subsidy increase (\$727k)
- Projected revenue increase (\$656k)

Budget Highlights: Paramedic Services



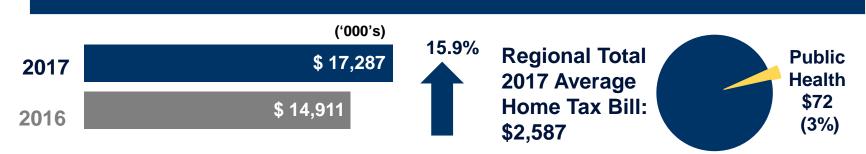
Sunderland Station

- 12 new staff (\$1.5m annual)
- Partial-year operating costs (\$32k)

Capital (\$2.2m)

- Power assist cots (\$1.6m)
- New Bariatric Special Purpose Vehicle (\$217k)
- Other Vehicles & equipment (\$407k)

Budget Highlights: Public Health



Programs

- Respond to following Provincial regulations:
 - Integration of provincial dental programs into Healthy Smiles Ontario
 - Changes to Immunization of School Pupils Act
 - Maintain compliance with *Ontario Public Health Standards*, other applicable provincial legislation, standards & protocols.

Capital Program (\$316k)

Furniture, equipment & computer

Other Budget Highlights

- 3 new positions (Corporate Communications, Corporate Services & Family Services) (\$306k annual)
- MPAC (increase 3.6%)
- Social Housing Download (\$0.4m) and DRLHC operating & capital funding (\$0.3m)
- Continued investment in growth and transportation planning & economic development (e.g. Broadband Study \$150k)
- Funding to develop & implement Durham Community Climate Adaptation Plan (\$100k)
- POA net revenue decrease (Durham share \$0.3m)

Conservation Authorities (\$000's)

	Recommended 2017 Budget									
	Operating	Special Benefiting	Special Requests							
Central Lake Ontario	3,779	-	150							
Kawartha	578	132	-							
Ganaraska	437	225	-							
Toronto & Region	611	760	42							
Lake Simcoe Region	258	463	24							
Funding	5,663	1,580	216							

Special Contributions (\$000's)

Recommended 2017 Budget							
Special Contributions							
Regional Land Acquisition Reserve Fund	935						
Hospitals	4,060						
Durham College	<u>350</u>						
Total	<u>5,345</u>						

"The funding support requested is \$1M and can be payable in instalments over 3 years, for the 2017, 2018 and 2019 calendar years."

-Durham College Centre for Collaborative Education funding request

Risks Going Forward

LEGISLATIVE

Development Charge Act

Conservation
Authorities Act Review

Healthy Menu Choices

Ontario First Responders Act

Waste Free Ontario Act

POLICY

Climate Change

Cap & Trade

Long-Term Affordable Housing Strategy

Intensification

Provincial Poverty Reduction Initiative

Patients First

Cost/Revenue

Electricity

Fuel

Winter Maintenance

Tax Appeals

OW Caseload

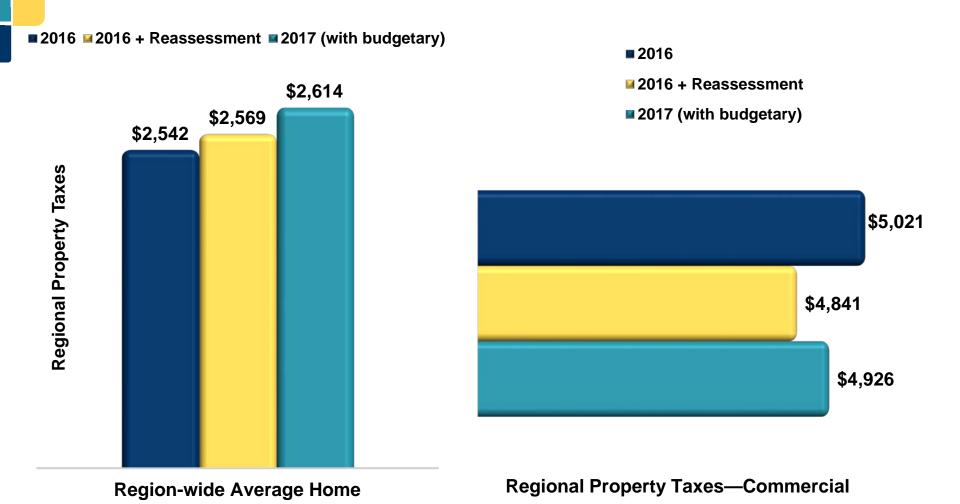
Provincial Subsidies

Development Charge Receipts

37

Debt Charges

Estimated 2017 Regional Property Tax Changes



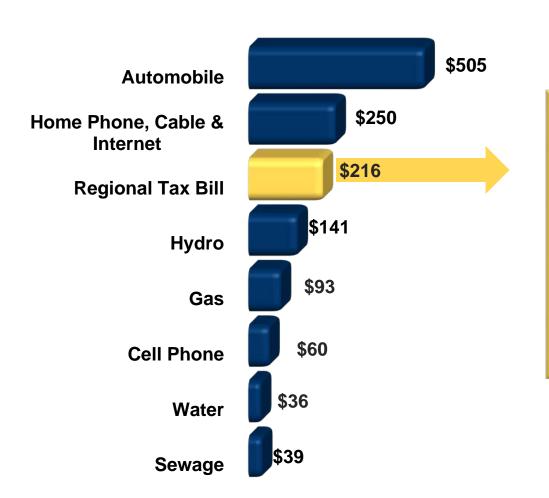
February 1, 2017 Committee of the Whole

2016 CVA = \$366,600 2017 CVA = \$395,700 2016 CVA = \$500,000

2017 CVA = \$514,743

38

Average Monthly Household Regional Tax Impact



Police (\$67/month)

Waste Services (\$15/month)

Paramedic Services (\$9/month)

Regional Transit (\$18/month)

Public Health (\$6/month)

Long-Term Care (\$15/month)

Works (\$28/month)

Conclusion

2017 Decision Impacts on 2018

Staffing Annualization:

36 new staff positions adds \$1.8 million in 2018

Transit Service Plan Adjustments (adds \$1.2m)

Operating Costs for New Facilities

Sunderland Paramedic Station, Raleigh Transit Facility
 & Clarington MHSW Facility

Conclusion

2017 Budget Permits

- Taxpayer affordability & property tax competitiveness
- Increased staffing levels in key program areas
- Conventional & specialized transit service enhancements
- Increased investment in roads and bridges
- Continued investment in police facilities
- New Paramedic Station
- Strategic investment in capital replacement
- Continued investment in Conservation Authorities

Staff will Continue to:

- Monitor economic conditions
- Look for efficiencies & cost savings
- Business Case Approach for major projects
- Phased implementation where appropriate